

Core International

For investors who want a concentrated international equity portfolio of world-class companies that are leaders in their respective businesses with strong balance sheets and growing cash flows.

An international equity fund offering broad exposure to non-North American markets through a diversified portfolio of primarily large and mid capitalization companies.

PERFORMANCE

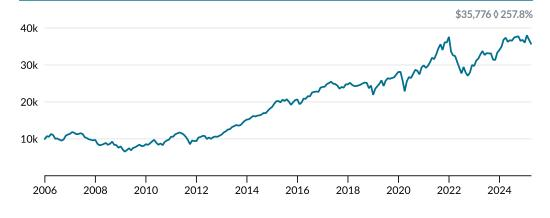
NAV/Share: F Series: \$26.71 | A Series: \$21.80

	1 mos	3 mos	6 mos	1 yr	3 yr	5 yr	10 yr	15 yr	Inception
F	-3.1%	-0.7%	-5.3%	-4.3%	3.4%	9.4%	5.8%	9.4%	6.8%
Α	-3.2%	-1.0%	-5.8%	-5.2%	2.2%	8.2%	4.7%	8.3%	5.7%

	2006	2007	2008	2009	2010	2011	2012	2013	2014	2015
F	13.7%	-14.6%	-18.0%	7.4%	23.6%	-11.4%	19.0%	36.4%	22.5%	10.9%
Α	12.4%	-15.6%	-19.0%	6.3%	22.5%	-12.3%	17.8%	35.3%	21.5%	9.8%

	2016	2017	2018	2019	2020	2021	2022	2023	2024	YTD
F	16.3%	3.0%	-11.5%	28.4%	6.3%	25.8%	-21.0%	14.6%	5.8%	-0.7%
Α	15.3%	1.8%	-12.4%	17.0%	5.1%	24.6%	-22.1%	13.5%	4.9%	-1.0%


VALUE OF \$10,000 INVESTED AT INCEPTION



FUND OVERVIEW

MANAGEMENT TEAM					
Phil D'Iorio, MBA, CFA Portfolio Manager					
Fund Codes	NRP 600 (F) NRP 601 (A-FE) NRP 607 (Z)				
Assets	\$11.7 Million				
Inception	December 31, 2005				
CIFSC Category	International Equity				
Distribution	Annual				
Management Fee F Series A Series Z Series	0.85% 1.85% up to \$1,000 Flat Fee +taxes				
Benchmark Index	Morningstar Developed Markets exNA NR				
Portfolio Manager	NCM Asset Management Ltd.				
Auditor	KPMG LLP				
Custodian	CIBC Mellon Trust Company				

RISK RATING



Rating based on change in fund's returns from year to year. See simplified prospectus for more.

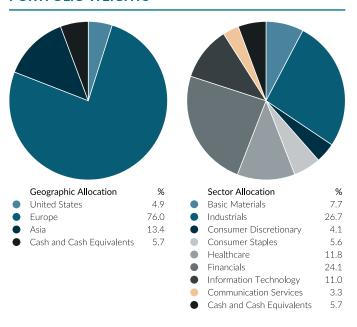
Except where indicated otherwise, F Series data as of March 31, 2025, net of fees, annualized. On November 1, 2021, the investment objective of NCM Core International (formerly NCM Core American) was changed from investing primarily in a diversified portfolio of dividend-paying U.S. equities and classified in the CIFSC category as U.S. Equity into its current CIFSC category of International Equity, investing in non-North American equities. If the change had been in effect prior to November 1, 2021, the Fund's performance could have been materially different. The contents of this document are intended for information purposes only and should not be considered an advertisement or offer to sell or solicitation to buy any securities in any jurisdiction. Mutual fund shares or units of NCM Investments are offered for sale by way of prospectus in all provinces and territories of Canada. Commissions, trailing commissions, management fees and expenses all may be associated with mutual fund investments. Please read the NCM Investments prospectus before investing. The indicated rates of return are the historical annual compounded total returns including changes in share or unit value and reinvestment of all dividends or distributions and do not take into account sales, redemption, distribution or optional charges or income taxes payable by any security holder that would have reduced returns. Mutual fund securities are not guaranteed, their values change frequently and past performance may not be repeated. If we have included a rate of return or mathematical table to illustrate the potential effects of a compound rate of return, it is not intended to reflect future values of the mutual fund or returns on investment in the mutual fund. Each series of the Fund has a different management fee, and accordingly the performance of each series will differ. Performance data for other series can be found at www.ncminvestments.com. NCM Asset Management Ltd. as manager and portfolio manager of the Funds may engage one or more sub advi

NCM

Core International

- Offers investors exposure to the non-North American equity markets through a portfolio of high quality, lower risk securities.
- The Fund uses a Growth At a Reasonable Price ("GARP") approach to investing as a primary method of securities selection.
- The Fund searches for companies with superior long-term earnings and cash flow growth while having strong positions in the markets in which they operate. The holdings tend to be in companies with quality management teams and strong balance sheets.

PORTFOLIO WEIGHTS



TOP 10 HOLDINGS

(alphabetical)

Weight of Top 10 - 30.7%	
Wolters Kluwer NV	
Schneider Electric SE	
RELX PLC	
Partners Group Holding AG	
Industria de Diseno Textil SA	
EssilorLuxottica SA	
Deutsche Boerse AG	
Compass Group PLC	
AstraZeneca PLC	
Air Liquide SA	

PORTFOLIO POSITIONS

Equity Positions	49
Active Share	83%

Active share measures the degree to which a fund's equity holdings differ from the benchmark; a fund with an active share of 100% is completely different from the benchmark. What can be considered a strong active share can vary by investment style and benchmark composition.

KEY METRICS

Beta	0.88
Correlation	0.87
Standard Deviation	12.6%
Sharpe Ratio	0.27

Time Period: 3 Year. Beta represents the tendency of the fund's return to respond to the benchmark; a lower value indicates less market risk. Correlation measures how the fund moves in relation to the benchmark: +1 is a perfect positive correlation. Standard Deviation is a measure of volatility; it shows how the Fund's returns have varied over a given time period. Sharpe Ratio measures the performance of an investment after adjusting for its risk.

PORTFOLIO ATTRIBUTES

	Forward Price/ Earnings	Trailing Return on Equity	3 Year EPS Growth	5 Year Dividend Growth
NCM Core International	20.8x	29.0%	21.5%	16.1%

Source: FactSet, March 31, 2025

Except where indicated otherwise, F Series data as of March 31, 2025, net of fees, annualized. The contents of this document are intended for information purposes only and should not be considered an advertisement or offer to sell or solicitation to buy any securities in any jurisdiction. Mutual fund shares or units of NCM Investments are offered for sale by way of prospectus in all provinces and territories of Canada. Commissions, trailing commissions, management fees and expenses all may be associated with mutual fund investments. Please read the NCM Investments prospectus before investing. Key Metrics are calculated against the Fund's prospectus benchmark where applicable. Active Share is calculated against the holdings of EAFE.US which is representative of the equity portion of the Fund's prospectus benchmark. NCM Asset Management Ltd. as manager and portfolio manager of the Funds may engage one or more sub advisors to provide investment management services to certain Funds, including its affiliate, Cumberland Investment Counsel Inc. Please refer to the NCM Investments prospectus for more information.